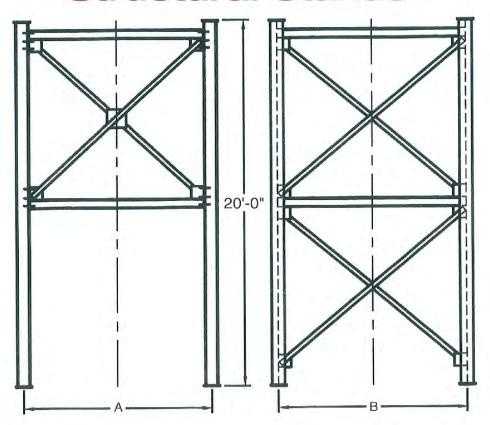








Belgrade Non-Drive Thru Structural Stands



20 Ft. Standard Height (shorter or taller stand
may be special ordered)

- Extension 4" blower pipe(s)
 Optional 5"
- · Ladder, landing and cage

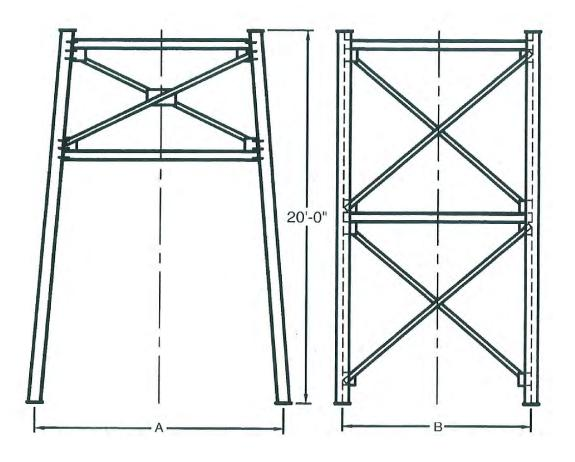
Stand Pricing Includes:

- Wide flange beam columns and horizontal bracing w/angle iron X-bracing
- Minimal bolted assembly for ease of erection and transportation
- Sand blast, prime and paint standard color white-grey-tan-yellow
- · Optional work platform

Barrel	A	В	WT
185	7'8"	7'8"	4200#
270	7'8"	7'8"	4200#
350	7'8"	7'8"	4200#
450	9'10"	9'10"	4200#
550	9'10"	9'10"	4800#
700	11'0"	11'0"	4800#
900	11'0"	11'0"	7500#
1050	11'0"	11'0"	7500#
1200	13'0"	11'0"	7500#
700 Split	11'0"	11'0"	7500#
850 Split	11'0"	11'0"	7500#
1000 Split	11'0"	11'0"	7500#
1200 Split	11'0"	11'0"	7500#



Belgrade Drive Thru Structural Stands



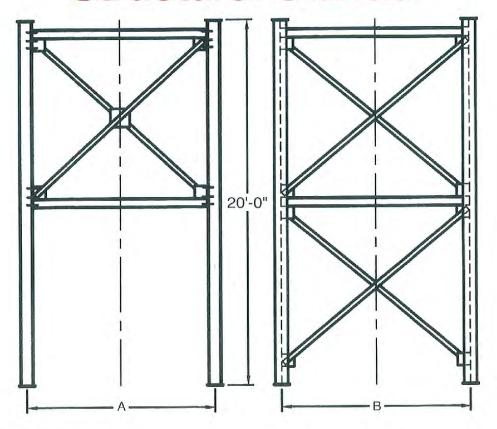
<u>Barrel</u>	Α	В
185	13'0"	7'8"
270	13'0"	7'8"
350	13'0"	7'8"
450	13'0"	9'10"
550	13'0"	9'10"
700	13'0"	11'0"
900	13'0"	11'0"
1050	13'0"	11'0"
1200	13'0"	11'0"
700 Split	13'0"	11'0"
850 Split	13'0"	11'0"
1000 Split	13'0"	11'0"
1200 Split	13'0"	11'0"
	185 270 350 450 550 700 900 1050 1200 700 Split 850 Split	185 13'0" 270 13'0" 350 13'0" 450 13'0" 550 13'0" 700 13'0" 900 13'0" 1050 13'0" 1200 13'0" 700 Split 13'0" 850 Split 13'0"







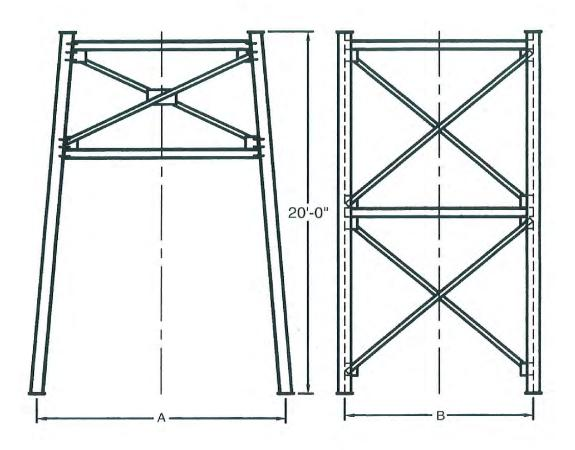
Belgrade Non-Drive Thru Structural Stands



Stand Pricing Includes:	Barrel	A	B	WT
	185	7'8"	7'8"	4200#
20 Ft. Standard Height (shorter or taller stand	270	7'8"	7'8"	4200#
may be special ordered)	350	7'8"	7'8"	4200#
• Extension 4" blower pipe(s)	450	9'10"	9'10"	4200#
Optional 5"	550	9'10"	9'10"	4800#
 Ladder, landing and cage 	700	11'0"	11'0"	4800#
Wide flange beam columns and horizontal	900	11'0"	11'0"	7500#
bracing w/angle iron X-bracing	1050	11'0"	11'0"	7500#
Minimal bolted assembly for ease of erection	1200	13'0"	11'0"	7500#
and transportation	700 Split	11'0"	11'0"	7500#
Sand blast, prime and paint standard color	850 Split	11'0"	11'0"	7500#
white-grey-tan-yellow	1000 Split	11'0"	11'0"	7500#
Optional work platform	1200 Split	11'0"	11'0"	7500#



Belgrade Drive Thru Structural Stands



Stand Pricing Includes:	Barrel	Α	В
- 00 Ft Ctandend Height /elected	185	13'0"	7'8"
• 20 Ft. Standard Height (shorter or taller stand	270	13'0"	7'8"
may be special ordered)	350	13'0"	7'8"
• Extension 4" blower pipe(s)	450	13'0"	9'10"
Optional 5" blower pipe	550	13'0"	9'10"
Ladder, landing and cage Wide flange beam columns and horizontal	700	13'0"	11'0"
	900	13'0"	11'0"
bracing w/angle iron X-bracing	1050	13'0"	11'0"
Minimal bolted assembly for ease of erection	1200	13'0"	11'0"
and transportation	700 Split	13'0"	11'0"
Sand blast, prime and paint standard color	850 Split	13'0"	11'0"
white-grey-tan-yellow	1000 Split	13'0"	11'0"
Optional work platform	1200 Split	13'0"	11'0"

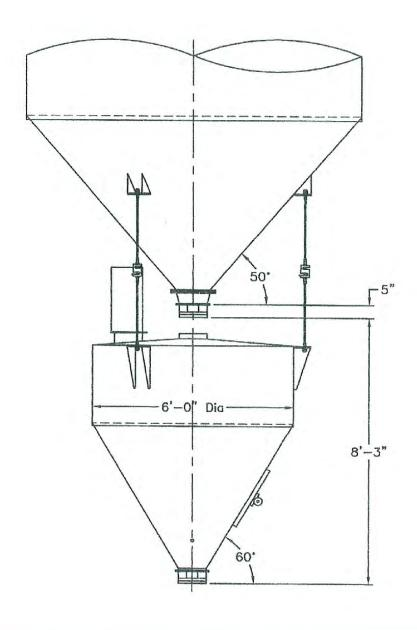






10-Yard Cement Batching Package

Includes Scale Hopper with Air Vibrator, Weigh System with Digital Indicator, 2 - 10" Butterfly Valves with Air Actuators, Limit Switch, 16 sq. ft. Filter Vent, Internal Air Pads, Gum Rubber and Vinyl Boot.





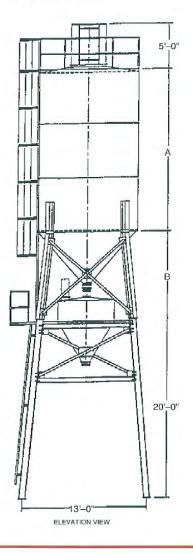




Belgrade Batching Silos

Standard Equipment: *Legs with 3'6" Clearance Under Discharge, Jam Gate, Outside Ladder with Cage-Full Railing, 4" Blower Pipe with Alum. Adapter, 150 Sq. Ft. Dust House with Air Vibrator, Pop-Off Valve, Manhole, 8 Externally Mounted Air Pads With Manifold, Sand Blast, Prime, And Painted Standard Color (white, Lt. grey, dunes tan, cat yellow)

- Structural Stand with All Standard Equipment 20'
 Tall Structure With Extension Blower Pipe(s), Ladder Landing and Ladder with Cage
- Work Platform
- 10 Yard Cement Batching Package With All Standard Equipment: Scale Hopper With Air Vibrator, Dust Vent, Hanger, Weigh System With Digital Indicator, 2-10" Butterfly Valves With Air Actuators, And Boot Sock
- Optional: 12 Yard Cement Batching Package Bin Level Indicators





Belgrade Batching Silos





Belgrade Batching Silos

Brrl

185

270

350

450

550

700

900

1050

1200

700 Split

850 Split

1000 Split







Belgrade Portable Cement Silo



350 Barrel Portable Silo

- · 8'6" Dia. x 37' Height.
- · Positive Feed Drive
- 9" Dia. Screw x 17'
- 10 HP Motor and Gear Box Drive
- Heavy Duty Dual Axle Trailer and Tires
- · Electric Brakes and Light Package
- 150 Sq. Ft. Bag Area Dust House with Air Vibrator
- Trailer Jack
- Wt. 10,000#
- 13'-6" Auger Discharge Height

270 Barrel Portable Silo

- 8'6" Dia. x 31'-0" Height
- · Positive Feed Drive
- 7" Dia. Screw x 17'
- 5 HP Motor and Gear Box Drive
- · Heavy Duty Dual Axle Trailer and Tires
- · Electric Brakes and Light Package
- 150 Sq. Ft. Bag Area Dust House with Air Vibrator
- Trailer Jack
- Wt. 8,500#
- 13'-6" Auger Discharge Height

Options: Available with 225 Sq. Ft. Dust House

Bin Level Indicators Leg Extension Package Upgrade to 9" & 12" Screw

Gas Motor Available on 7" Screw Auger Only

Single Phase Motor

Consult Factory for Pricing on Larger Portable Silos

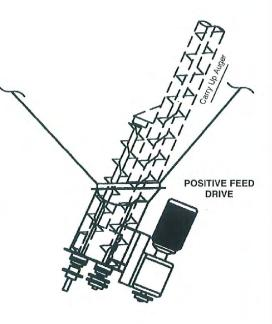




Legal Height - Legal Width - Towable with One-ton Truck

Positive Feed Drive System









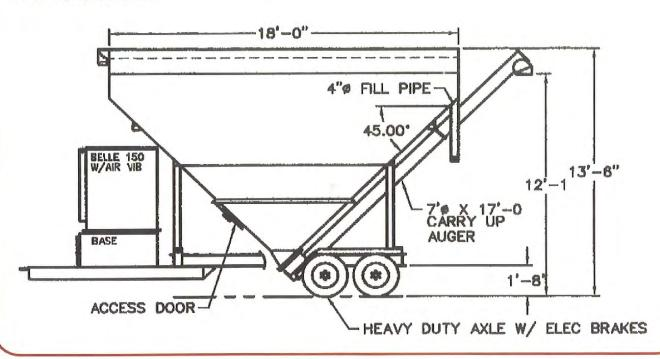




Belgrade 200 Barrel Low-Profile Cement Silo

- 200 Barrel Capacity/800 Cu. Ft.
- Legal 8'6" Wide x Legal 13'6" Tall
- 26' Over All Length
- 7" Discharge Screw Standard (Avail. w/9")
- 5 HP Gear Box Drive (Optional: Gas Engine Drive)
- Manual Slide Gate

- Two 6,000# Axles w/Wheels and Tires
- Electric Brakes and Lights
- Belle 150 Sq. Ft. Dust House w/Air Vibrator Standard
- WT. 8,000#





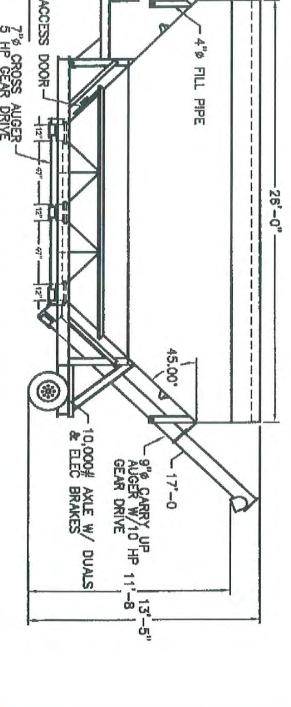


Portable Low-Profile **Cement Silo** 300 Barrel Belgrade

- 300 Barrel Capacity/1200 Cu. Ft.
 Legal 8'6" Wide x Legal 13'6" Tall
- 38' Over All Length
- 7" Cross Screw, 9" Carry Up Screw
- 5 HP and 10 HP Gear Box Drives

W/AIR VIB

- Jamgate on Each Hopper
- 10,000# Axle with Dual Wheels and Electric Brakes
- 5th Wheel Trailer and Lights
- Belle 150 Sq. Ft. Dust House
- WT. 15,000#







330 PULSE JET DUST HOUSE

Collector Specifications

Total Filtration Area	330 Sq. Ft.
Air to Cloth Ratio (ACFM/Sq.')	4.8
Pressure Drop	6"
Air Capacity	1600
Outlet Area (Sq.')	.83
Cleaning Method	Pulse Jet
Inlet Dust Concentration at 15 Gr./Cu.'	25,000
Outlet Emissions (Gr./Min)	2.50
Outlet Dust Loading (Gr./Cu.')	.0015
Air Consumption	8 CFM
Solenoids	3 w/ Timer
	Board

Filter Cartridge Specifications

Dimensions (6) 10.09" OD x 5.75" ID x 30" Height
Top End Cap G60 Galvanized—Open with 11.000" Flange

Bottom End Cap
Gasket
G60 Galvanized—Closed
5/8" Height x 10" ID Neoprene

Outer Retainer Retainer Bands

Inner Core Galvanized Expanded Metal, 72% Open

Filter Area 55 Square Feet

Fiber 100% Spun Bond Polyester

Material Weight 8 oz / Square Yard

Permeability 24 C.F.M. Mullen Burst Dry 388 PSI

Temperature Limit 275 Degrees Fahrenheit

Efficiency 99.99%

Operation Recommendations: Supply unit with 100 PSI air pressure and 110 volt power. Turn on unit when the filling cycle begins and continue to operate unit 5-10 minutes after filling cycle is complete.



"BELLE" STYLE DUST HOUSE



Square Ft. Bag Area	Cap. Cement	
150	375 C.F.M.	

225 675 C.F.M.

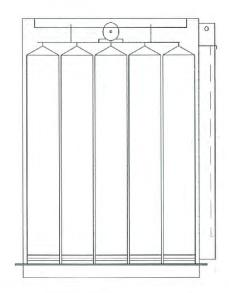
"Belle" Filter Sock Specifications

PE 37
100% Polyester
9 oz./Sq. Yd.
Spun/Spun
100W x 60F
20-30 C.F.M.
500 PSI

Tensile Strength Warp Direction 300#
Fil Direction 275#

May Operating Temp 275 Degrees F

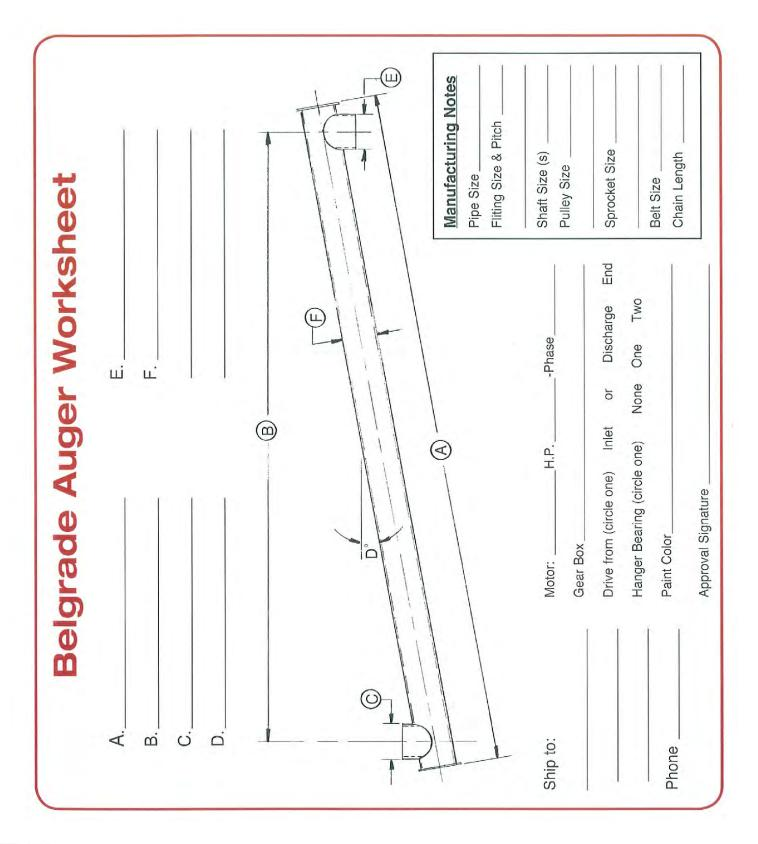
Max Operating Temp 275 Degrees F Efficiency 99.99%



The dust house is equipped with either an air powered or electric powered vibrator used for cleaning of the bags. If air powered, connect air supply line to the 3/8" NPT coupling located on center above the door, and supply the vibrator with 80 psi oiled or non-oiled air. If electric powered, reconnect power cord which exits the top side of dust house to the control box supplied. Operate vibrator for approx. 10-15 minutes after each load of material has been blown in.

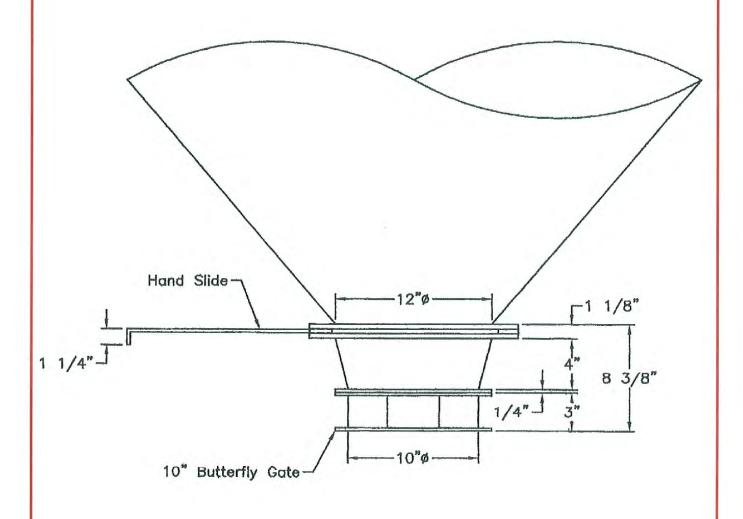









Belgrade Jamgate Assembly







10 Yard Accumulative Aggregate Batcher



Basic Design for small or entry level producers. Rugged design and simple operation for years of trouble free service.

These basic plants are available in 10 or 12 yard capacity, 24" or 30" conveyor, mild or abrasion resistant steel hoppers, and accumulative or decumulative operation.



10 Yd. Aggregate Scale Hopper

- 1/4" & 3/16" Material
- 12"x24" Gate 3/8" Clam
 3 1/2"x8" Air Cylinder
- Turbine Vibrator
- (4) 15,000# Load Cells and Digital Indicator
- Scale Support Stand



24" x 38' Belt Conveyer

- · 300 ft. per Minute
- 8" Channel Frame
 20-degree and 35-degree
 Trough Idlers and Returns
- · 24" Wide 3/16 x 1/16 2-ply belt
- 14" Head Pulley with Herringbone Lagging on 2 - 3/16"
 Drive Shaft and Pillow Block Bearings
- 12" Wing Type Tail Pulley on 2 3/16" Shaft and Pillow Block Bearings
- Individual Belt Tighteners with 3/4" Sealed in Grease Threaded Rods
- 10 HP 3-phase Motor T.E.F.C.
- Shaft Mount Gear Box Complete with Double Groove Pulleys, Belts, and Backstop
- Gathering Hopper with Rubberized Sock
- Intermediate Support Stand where required



- Sand Blast, Phosphatized, Primed and Painted White, Lt. Grey, Tan or Cat Yellow
- Optional: Water Meter and Plumbing Consult Factory
 Motor Starter Package Consult Factory



BELGRADE BASIC SILOS

STANDARD EQUIPMENT: Legs with 3'-6" clearance under discharge, jam gate, outside ladder with cage - full railing, 4" blower pipe with alum. adapter, 150 sq. ft. dust house with air vibrator and pop off valve, manhole, (8) externally mounted air pads with manifold, sand blast, prime, and paint standard color (white, light grey, dunes tan, cat yellow).

		Barrel Cap.
		185
		270
		350
	H	450
H	+1	550
		700
		900
7		1050
		1200

DOUBLE WALL SPLIT SILOS

STANDARD EQUIPMENT: Legs with 3'-6" clearance under discharge, (2) jam gates, outside ladder with cage - full railing, (2) 4" blower pipes with alum. adapter, (2) 150 sq. ft. dust houses with air vibrators and pop off valves, (2) manholes, (12) externally mounted air pads with manifold, sand blast, prime, and paint standard color (white, light grey, dunes tan, cat yellow).

Barrel Cap.	
500	
700	
850	
1000	
1200	

STRUCTURAL STANDS

20' TALL STRUCTURE: Includes extension blower pipe(s), ladder landing, ladder with safety cage.

Drive Thru	Non Drive Thru	Stand For:
		185
		270
		350
[T	TT	450
		500 split
		550
// \\		700
11 \		700 split
Π Π	II. AI	900
		850 split
		1050
		1000 split
		1200
WORK PLATFO	ORM WITH FULL R	RAILING



BELGRADE ROUND PORTABLE CEMENT SILO

Includes: Caged Ladder and Railing Package



450 Portable 550 Portable

270 Barrel Capacity

7" screw with 5 hp 3 ph motor upgrade to 9" screw with 10 hp 3 ph motor upgrade to 16 hp gas motor

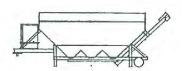
350 Barrel Capacity

9" screw with 10 hp 3 ph motor upgrade to 12" screw with 20 hp 3 ph motor

Option: Ladder Safety Cable System (in lieu of safety cage)

700 Portable 900 Portable 1050 Portable 1200 Portable

BELGRADE LOW PROFILE PORTABLE CEMENT SILO



200 Barrel Capacity

7" screw with 5 hp 3 ph motor upgrade to 16 hp gas motor

300 Barrel Capacity

9" screw with 10 hp 3 ph motor



PULSE JET DUST HOUSE

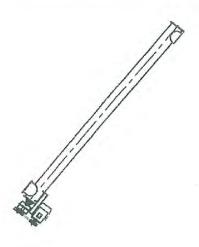
330 Sq. Ft.

BELLE STYLE DUST HOUSE

Belle 150 Sq. Ft. with Air Vibrator Belle 225 Sq. Ft. with Air Vibrator

BELLE STYLE DUST FILTER VENT

16 Sq. Ft.



BELGRADE SCREW CONVEYORS

7" dia. screw x 15'-0"
Per additional foot
9" dia. screw x 15'-0"
Per additional foot
12" dia. screw x 15'-0"
Per additional foot

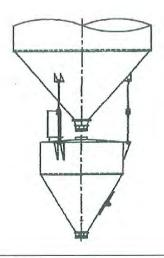
Hanger Bearing (recommended for over 21')

10 hp 3 ph motor & gear box drive

15 hp 3 ph motor & gearbox drive

20 hp 3 ph motor & gearbox drive





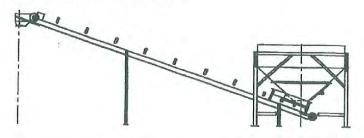
10 YARD CEMENT BATCHING PACKAGE

STANDARD EQUIPMENT: 10 yard scale hopper with air vibrator, (2) air pads, dust vent, hanger brackets, weigh system with digital indicator, (2) 10" butterfly valves with air actuators, limit switch, gum rubber and vinyl boot sock.

Option: Upgrade to 12 Yd Capacity

10 YARD ACCUMULATIVE AGGREGATE BATCHING PACKAGE

STANDARD EQUIPMENT: 10 yard scale hopper, weigh system with digital indicator, structural support stand, 24" x 38'-6" long belt conveyor. Includes: gear box drive with back stop and motor, discharge gate with cylinder, limit switch, air vibrator, collecting hopper with gum rubber boot sock, and torsion style belt wiper.

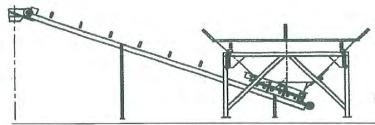


Options: Upgrade to 12 Yd Capacity

Upgrade to 30" Belt

12 YARD DECUMULATIVE AGGREGATE BATCHING PACKAGE

STANDARD EQUIPMENT: Two compartment 12 yard scale hopper, weigh system with digital indicator and decumulative batching software, structural support stand, 24" x 38'-6" long belt conveyor. Includes: gear box drive with back stop and motor, (2) discharge gates with cylinders and limit switches, (2) air vibrators with air hose, collecting hopper with gum rubber boot, and torsion style belt wiper.



Option: Upgrade to 30" Belt

Belgrade Steel Tank Co., Inc. cement and aggregate weigh vessels are certified and conform with the requirements of the National Type Evaluation Program.



BELGRADE BASIC THREE COMPARTMENT OVERHEAD AGGREGATE BINS

STANDARD EQUIPMENT: 1/4" thick material on all cones and sloped walls, 3/16" thick material on all straight walls and dividers, removable heap plates: 1'-6" high x 3/16" thick material, 16" sq. aggregate gates with air cylinders, 8" beam structural stand to provide 14'-0 clearance under gates.

Capacity In Tons	Bin Height (Excluding Heap Plates)	Weight (Without Stand)	Weight (With Stand)
65	22'-0	10,360#	15,900#
90	24'-0	11,360#	16,900#
120	26'-0	11,980#	17,500#
145	28'-0	14,340#	20,200#
170	30'-0	16,180#	22,100#
200	32'-0	17,850#	23,800#

BELGRADE BASIC FOUR COMPARTMENT OVERHEAD AGGREGATE BINS

STANDARD EQUIPMENT: 1/4" thick material on all cones and sloped walls, 3/16" thick material on all straight walls and dividers, removable heap plates: 1'-6" high x 3/16" thick material, 16" sq. aggregate gates with air cylinders, 8" beam structural stand to provide 14'-0 clearance under gates.

Capacity	Bin Height	Weight	Weight
In Tons	(Excluding Heap Plates)	(Without Stand)	(With Stand)
140	27'-0	16,515#	22,700#
180	29'-0	19,915#	26,100#
215	31'-0	22,100#	28,300#

24" x 38'-6" BELT CONVEYOR

STANDARD EQUIPMENT: 24" x 38'-6" long belt conveyor, channel frame with angle bracing, 14" lagged head pulley, 12" wing tail pulley, 220 PIW two ply belt, 20 degree, 35 degree and return idlers, 10 Hp 3 Ph motor and gear box drive with back stop, inlet collecting hopper with belting, 20" round outlet with gum rubber boot, 2" x 25' water pipe, support stand, and torsion style belt wiper.

Option: Upgrade to 30" Belt

Option: Radial Stacking Conveyors, Turnheads and Charge Hoppers - Consult Factory For Pricing

See Batching and Equipment Controls for additional products.

Contact the factory for options on cone-bottom and flat-bottom liquid tanks.



Aggregate Gates

12" x 12" w/ 3 1/2 x 8 Air Cylinder 12" x 24" w/ 3 1/2 x 8 Air Cylinder 12" x 38" w/ 3 ½ x 8 Air Cylinder 16" x 16" w/ 4 x 10 Air Cylinder 16" x 24" w/ 4 x 10 Air Cylinder 16" x 36" w/ 4 x 10 Air Cylinder 16" x 48" w/ 4 x 10 Air Cylinder

Air Cylinders

3 ½" x 8" 4" x 10"

Air Hose

3/8" OD x 1/4" ID (per foot) 1/2" OD x 3/8" ID (per foot)

Air Pad (internal)

Air Pad with Kit (external)

Aluminum Adapter (4" & 5")

Dust Cap

Bearings (4 Bolt Flange Style)

1 1/4" 1 1/2" 1 15/16" 2"

Bearing Gasket 4" UHMW

1 ¼" 1 ½" 1 15/16" 2"

Bin Level Indicator

110 Volt 12 Volt Light Package for BLI

Centrifugal Clutch

Clutch Lining Kit

Dust Filter Cartridge

Dust Filter Socks

8" Dia. x 2' Long 8" Dia. x 4' Long 8" Dia. x 6' Long

Dust Sock Clamp

Fill Pipe
4" (per foot)
5" (per foot)
Upgrade 4" - 5" (per foot)

Fill Pipe Elbow (90 degree)

5"

Flop Gate

2 Way Gate w/ 3 1/2 x 8 Air Cylinder 3 Way Gate w/ 3 1/2 x 8 Air Cylinder

Free Standing Base w/clean out

Gear Reducer - Inline Style

F862B-10S-B9 F872B-10S-B11 RF652A-10-B13

Gear Reducer - Shaft Mount Style

10 HP (4115) 15 & 20 HP (4203) 25 HP (4207) 30 & 40 HP (4215)

Gear Reducer - Gas Motor Application

Falk Omnibox Right Angle

Grease Pack Bearing

1 1/4" 1 1/2" 1 15/16" 2"

1/8" Rubber

Gum Rubber Boot Sock (1/4" Thick)

10 ¾" x 2'-0" Long 10 ¾" x 4'-0" Long 20 ½" x 30" Long

Jam Gate Assembly

Jaw Clutch Assembly

Brass Yoke (only) Handle Assembly

Jig Charge - New

Keystone Accessories

10" Butterfly Valve with Actuator

10" Butterfly Valve Only

12" Butterfly Valve with Actuator

12" Butterfly Valve Only

Actuator Only Limit Switch Manual Handle Single Solenoid

Single Solenoid with Coil Double Solenoid with Coils 10" & 12" Mating Flange 10" EPDM Gasket



Ladder (per foot)

Ladder Cage (per foot) Ladder Cage (hoop only)

Load Cells

2,500# 5,000 # 15,000#

Manhole (18" & 20")

Manhole Gasket

Manifold

Motors - 3 Phase

5 HP

10 HP

15 HP

20 HP 25 HP

30 HP

40 HP

All Upgrades to 1 Phase

16 HP Gas Motor (with clutch)

Pop Off Valve

Pop Off Valve Gasket

Portable Discharge Spouts

10" x 4'-0" 12 3/4" x 4'-0"

Portable Extension Tubes

8" x 3'-5" 10" x 3'-2" 12 3/4" x 3'-0"

Shafts

1 1/4" x 6 1/2 Tail

1 1/4" x 7 Tail

1 1/4" x 8 1/2 Drive

1 1/4" x 11 1/2 Drive

1 1/4" x 15 1/2 Drive

1 1/2" x 8 1/2 Tail

1 1/2" x 11 1/2 Drive

1 1/2" x 15 1/2 Drive

1 15/16" x 9 Tail

1 15/16" x 10 1/2 Drive

1 15/16" x 15 1/2 Drive

Shafts Cont.

2" x 9 Tail

2" x 10 1/2 Drive

2" x 15 1/2 Drive

Special Paint Charge

UHMW Block Bearing

Vibrators

VS-190 (Air)

VS-380 (Air)

2P-75 (Electric)

2P-150 (Electric)

50 - 1 1/2 Piston Style with Bracket

Vinyl Boot Sock with Clamp

8" x 4' Long

10 3/4" x 4' Long

10 3/4" x 6' Long

12 3/4" x 3' Long

Vinyl Boot Sock Clamps

10 3/4"

12 3/4"

Wam Accessories

10" Butterfly Valve with Actuator

12" Butterfly Valve with Actuator

CP-101 Air Actuator

CP-101 Actuator Repair Kit

XSL-10 Replacement Gasket

CM-2 Manual Handle

MIC 22 Limit Switch

V5V81 Single Solenoid with Coil

V5V82 Double Solenoid with Coils

10" & 12" Mating Flange

Misc.

Mac 93A-AAB Single Solenoid with Coil

with Manifold Base

Mac 93A-EAB Double Solenoid with Coils

with Manifold Base

Pulse Jet Dust House Solenoid with Coil

Pulse Jet Dust House Timer Board

Camozzi Filter / Regulator

Camozzi Manual Air Control Valve:


Single

Double



BATCHING & & EQUIPMENT CONTROLS






15 STACK MAC VALVE SOLENOID PANEL

Price \$7,800 Includes The Following Standard Equipment:

- *** Thirteen Single Solenoid 9300 Series Valves
- *** Two Double Solenoid 9300 Inching Type Valves
- *** Manifold For Common Air And Electric Hookups
- *** Wired To Terminal Strip
- *** Filter / Regulator / Diverter / Oiler
- *** Three Regulators For Low Pressure Aerators
- *** Two Flow Control Valves For Scale Discharge Gates
- *** Completely Plumbed With Quick Connect Type Hose Fittings
- *** Mounted And Enclosed In A NEMA 3 Enclosure
- *** 50' Of 37 Pin Cable
- *** Hose And Fittings To Plumb Plant





PUSH BUTTON CONTROL PANEL

Includes the Following Standard Equipment:

- *** Two Cement Feed Momentary Buttons
- *** Two Cement Aeration Maintained Buttons
- *** One Cement Scale Open Button
- *** One Cement Scale Closed Button
- *** One Cement Scale Open Indicator
- *** One Cement Scale Vibrator Maintained Button
- *** One Cement Scale Aeration Maintained Button
- *** Two Bin Indicator Lights
- *** Two Dust House Vibrator Switches
- *** Four Agg. Feed Momentary Buttons
- *** One Agg. Scale Open Button
- *** One Agg. Scale Closed Button
- *** One Agg. Scale Open Indicator
- *** One Agg. Scale Vibrator Maintained Button
- *** One Transfer Belt On / Off Button
- *** One Power On / Off Switch
- *** One Power Indicator Light
- *** One Main Fuse
 - * Shown With Optional: Badger CB-30 Water Controller





BADGER WATER METERS

Includes The Following Standard Equipment:

- *** 2" Turbo Butterfly Valve With PFT-3E Unscaled Transmitter
- *** CB-20 Panel Mount Batch Controller
- *** NEMA 4X Enclosure

Price \$4,900 Includes The Following Standard Equipment:

- *** 3" Turbo Butterfly Valve With PFT-3E Unscaled Transmitter
- *** CB-20 Panel Mount Batch Controller
- *** NEMA 4X Enclosure







INGERSOLL-RAND 10 HP AIR COMPRESSOR

Includes The Following Standard Equipment:

- *** Type 30 10 Hp 3 Ph Compressor
- *** Horizontal 120 Gallon Capacity Tank
- *** SDR35 Refrigerated Air Dryer
- *** Filter With Auto Drain
- *** Start Up Kit







ELECTRIC MOTOR STARTER PACKAGES

Package Includes the Following Standard Equipment - Consult Factory For Pricing:

- *** NEMA 3 Enclosure
- *** Main Disconnect
- *** Control Transformer
- *** Fuses
- *** Start / Stop Buttons (local or remote mounting)
- *** 208 / 230 / 460 Volt
- *** Single or Three Phase






VARIABLE FREQUENCY DRIVE PACKAGES

Package Includes the Following Standard Equipment - Consult Factory For Pricing:

- *** NEMA 3 Enclosure
- *** Main Disconnect
- *** Constant Torque Drive
- *** Fuses
- *** Local / Remote Display
- *** Field Adjustable Speed Control (analog or potentiometer)
- *** Programmable For 2, 4 or 8 Preset Speeds
- *** 208 / 230 / 460 Volt
- *** Single or Three Phase






CASH REGISTER STYLE MANUAL PANEL

Price \$2,100 Includes The Following Standard Equipment:

- *** Stainless Steel Cash Register Design Enclosure
- *** (6) Mac Two Position Manual Air Valve
- *** (2) Camozzi Three Position Manual Air Valves
- *** Quick Connect Fittings And Connecting Hose
- *** No Electricity Required





ANTI-OVERFILL PINCH VALVE

Includes The Following Standard Equipment:

- *** 4" Cast Aluminum Pinch Valve
- *** Control Panel With Audible And Visual Warning Devices
- *** Regulator And Solenoid

Includes The Following Standard Equipment:

- *** 5" Cast Aluminum Pinch Valve
- *** Control Panel With Audible And Visual Warning Devices
- *** Regulator And Solenoid

(Must be used with a high level indicator.)

